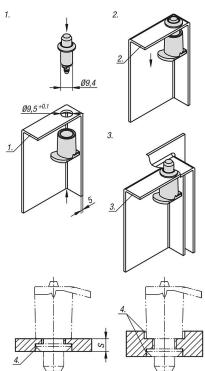


#### Item description/product images





## **Description**

#### **Material:**

Grip PA.

Spacer PA.

Pin steel.

#### **Version:**

Grip green.

Spacer black.

Pin electro zinc-plated.

#### Note:

These pin hinges with spring-assisted grip are suitable for in-frame doors. The hinges are not visible to the user.

They can be mounted for left or right use.

The hinge opening angle is 120°.

Thanks to the spring-loaded pin, the door can be easily fitted and removed.

The pin hinges can also be used as indexing pins.

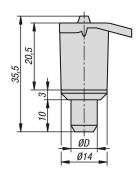
### Assembly:

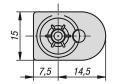
- 1. Installation is carried out without tools by pressing the locking pin into the grip.
- 2. Removing the door.
- 3. Mounting the door.
- 4. Info: The gap between two components can be adjusted by countersinking the installation hole. The clamping range (S) lies between 0-4 mm.

© norelem



# Drawings





## Overview of items

Order No.	D
27884-90-06	6
27884-90-08	8

© norelem